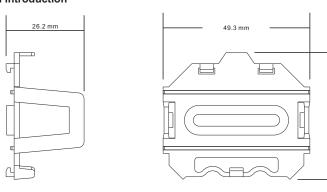
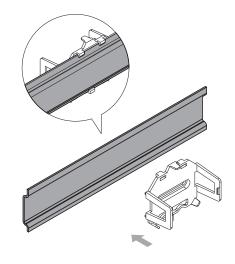
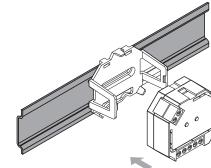
127158 In-wall DIN Rail Mounting Clip

ELnr: 1504099 Important: Read All Instructions Prior to Installation Function introduction

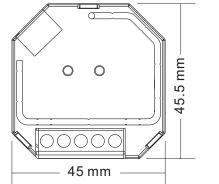


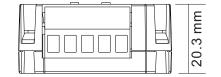


Step 1: Clip the mounting clip onto DIN rail.



Step 2: Install the device onto the mounting clip in the correct direction.









This DIN rail mounting clip is developed to mount the mini in wall module on a 35mm DIN rail. It is applicable to all devices with the casing design as follows:

7090026462503

Installation